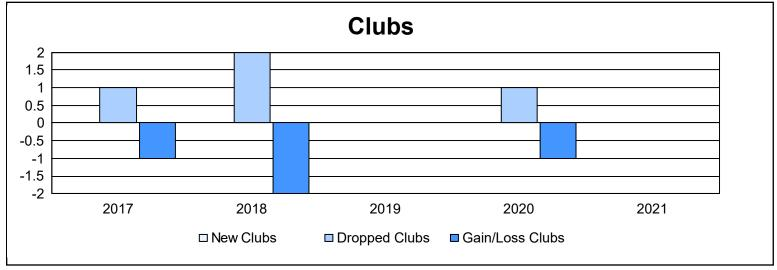
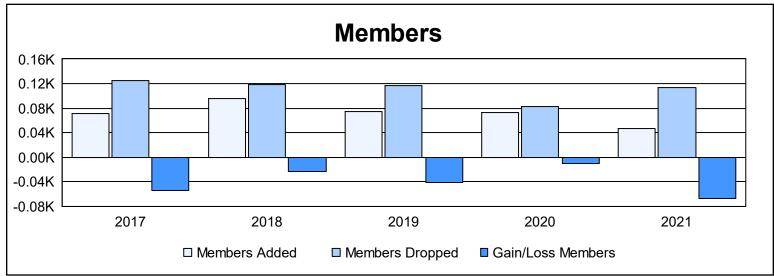
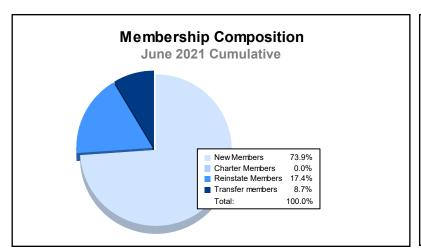
District 14 U

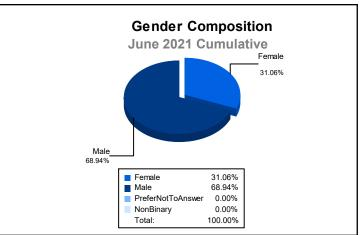
As of June 2021 Cumulative

Year	New Clubs	Dropped Clubs	Gain/ Loss Clubs	New Members	Charter Members	Reinstate Members	Transfer Members	Total Member Added	Total Members Dropped	Gain/ Loss Members
2016-2017	0	1	-1	62	1	5	3	71	125	-54
2017-2018	0	2	-2	80	1	4	11	96	119	-23
2018-2019	0	0	0	68	0	7	0	75	116	-41
2019-2020	0	1	-1	68	0	2	2	72	82	-10
2020-2021	0	0	0	34	0	8	4	46	113	-67
Average	0	1	-1	62	0	5	4	72	111	-39









MBR0065 Page 2 of 2 8/17/2021 9:40:29AM